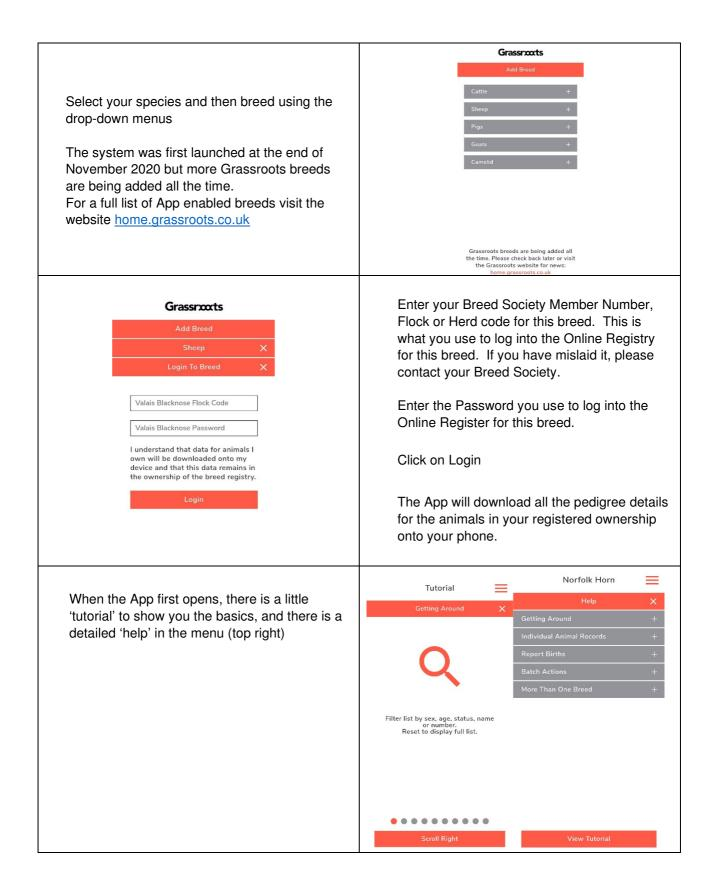
Step by Step Guide to using the Grassroots Mobile App

The Grassroots Mobile App downloads all the data for the animals in your registered ownership onto your mobile phone or tablet so that you can look things up, keep notes and images, and report changes to the registry 'on the go'. It does not give access to the whole Society database.

Getting Started

- If you have an **Apple phone** go to the Appstore on your phone
- If you have an Android phone go to the Google Playstore on your phone
- Search for Grassroots Systems
- Click on Install

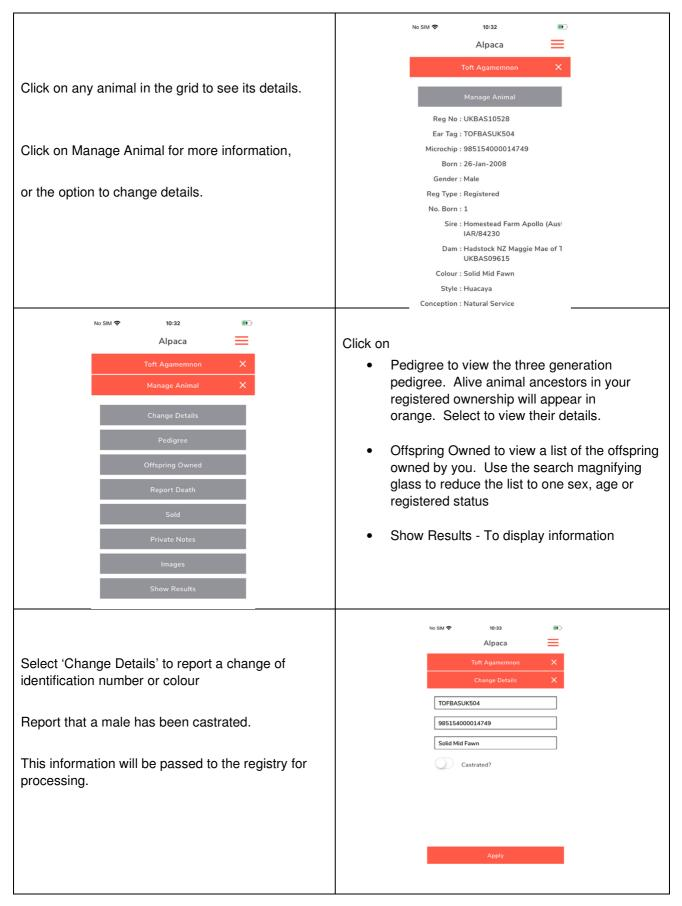
Grassroots Username Password Confirm Password Emeil Address Hist Name Last Name Mobile Number Register	The first time you use the App Create a User Name. It must be 8 characters or more but can be anything you like (EXCEPT your email address). e.g. your name Create and confirm a password Click on the 'Register' button
Next time you log in you will only need your user name and password	Grassroxts Username Password Login Forgot Password Register
Creaser costs Add with use of the Grassroots Appl Add with use full tools the Grassroots and manages of your animals or factors, shearing, veterinary or factors, and manages of your animals or factors. Merchanter for the full Merchanter for the full Merchanter for the Subscription for factor Merchanter for Subscription facto	The first month is a FREE TRIAL, charging will happen after month 1. Select a monthly (£1.99) or annual (£14.99) subscription plan. You can cancel after the first month if you wish to do so and no further charges will be incurred.



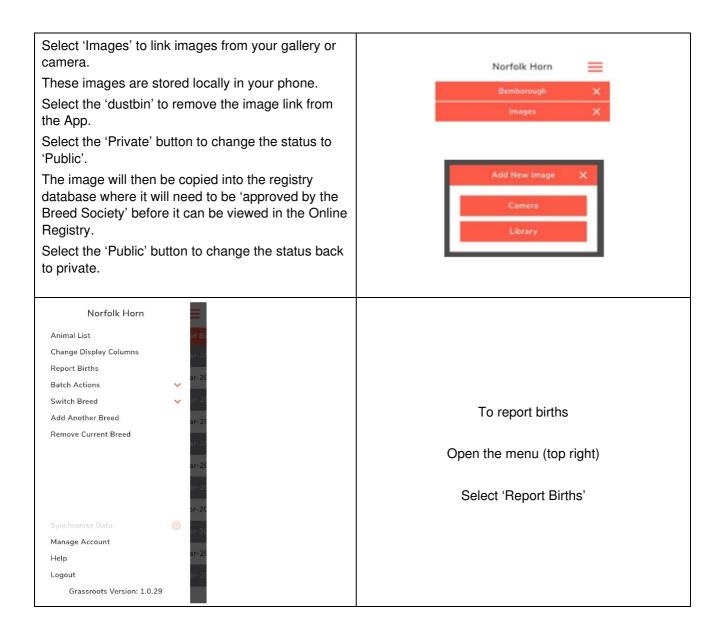
Getting Around

No SM 🕈 10:13 💌	
Q Alpaca Q Alpaca Q Alpaca Q Alpaca Q Alpaca Q Autumn Lane Norm. Q Autumn Lane Norm. Q Autumn Lane Norm. Q Autumn Lane Norm. Q Barrabinda Novemb UKBAS1106 Difference Q UKBAS1065 Cuzco Freddy UKBAS30700 Hadstock NZ MaggiL UKBAS31846 Ughtfoot Lola UKBAS2126 Pinkney Bellinger UKBAS15853 VXBAS15853 Showing 90 of 90 Animats	The App opens with a list of all your animals Click on the column headings to sort them into order Scroll right to see additional columns Select an animal to see its details and make changes
Click on the menu (top right) Select Display Columns to choose which two columns you would like to appear on your main screen : • Name • Tag • Registration number • Management tag Click on Apply	Display Columns X Animal Name Image: Columns and the second secon
Click on the magnifying glass (top left) To filter the list The more information you enter the fewer animals you will find. The selection options vary for different species and breeds. A list will be displayed of all the animals in your registered ownership that fit your search criteria.	Sex Sex Year of Birth Registration Status Style Style Colour Part of Name or Number The more information you enter, the fewer animals you will find Reset Search
Click on the X to go back to the previous screen	×

Animal Records



Select 'Report Death' to report the animal's death Select the date of death reason for death and record any notes then select 'Apply'	No SIM 🗭 10:43 ICA Alpaca Tott Agamemnon X Report Death X Date Of Death Death Reason V Add A Note
This information will be passed to the registry for processing	Αρριγ
Select 'Flag For Sale' to change the sale status of the animal. Select the correct category and click' Apply'. This will appear against this animal in the Online Registry which is visible to other people.	Norfolk Horn Selected Animals Flag For Sale For Sale For Sale For Hire Semen or Embryos for Sale C
Select 'Sold' to report the animal as sold and assign a buyer.	No SIM
Select the sold date, select the buyer from the list or select the buyer from your list of buyers,	Apply To Register X Click the 'Apply' button below to submit your application for the selected animal.
Or 'Add New Buyer,' to fill in their information and store it for future sales.	Record As Sold Date Sold
Click 'Apply'. This information will be passed to the registry for processing.	Select Person
The buyer details will also be held in the App for your future use.	Αρρίγ
Select 'Private Notes' to add, view or delete notes. These can be used to record any information including; management information, breeding history, mating records, veterinary treatments, shearing dates, grazing groups etc. This information is private, it is not shared with the registry and is only stored on your device and in your phone backup if you have one.	V Selected Animals Add Private Note



Report Births

Norfolk Horn Report Birth Date Of Birth Dam Sire Search Number Sorvice Number Born: Alive Number to be logged: Males Females Castrated	The birth screen is displayed ready for you to log the 'litter' Begin by selecting the date of birth Norfolk Horn Report Birth To the Of Birth
	Norfolk Horn
Click the Dam 'Search' button on the right-hand side for a list of all your registered females, or type part of the name or number into the box and then click search to reduce the list. Select the correct dam from the list offered.	Report Birth Date Of Birth Dam Search Sire Search Natural Service Number Born: Alive Number to be logged: Males Females Castrated Bemborough N13503 UK0321479/063 Bemborough N13503 UK0321479/063 Bemborough N13503 UK0321479/063 Bemborough N13505 UK0321479/065 Bemborough N13505 UK0321479/065 Bemborough N14687 UK0321479/084 Bemborough N14687 UK0321479/084 Bemborough N14687 UK0321479/084 Bemborough N14683 UK0321479/084
	Norfolk Horn
Click the Sire 'Search' button on the right-hand side for a list of all your registered males, or type part of the name or number into the box to reduce the list. The app will search your males and then the whole Society database to find a match.	Report Birth Date Of Birth Dam Dam Search Natural Service Number Born: Aive Number to be logged: Males Females Castrated Continue

Select 'Natural Service'. 'Al' (Artificial Insemination) , or 'ET' (Embryo Transfer). For 'Al' or 'ET', extra fields appear for you to type in dates and recipient dam tag number.	Report Birth Date Of Birth Dam Dam Sire Sire Search Natural Service Natural Service Artificial Insemination Embryo Transfer Transfer
Type in the number born in the litter Then the number of males, females and castrates you wish to log today and click 'Continue'.	Number Born: Alive Number to be logged: Malos Females Castrated
Clicking 'Continue' takes you to a second screen where you log the details of each of the offspring in turn Add the individual part of the tag number Add the individual name Select the registration type you require. Different breed societies offer different options. Click on Continue to submit the application to the breed society	Norfolk Horn Report Birth 1 Birth 1 VK0321479/ Temp Tag Bemborough Birth Notify

Batch Actions

Q Norfo	lk Horn 📃	
Name	Reg No Date of Bi	To record an 'action' for a batch of animals
Bemborough	N12433 13-Mar-20	
Bemborough	N13002 13-Mar-20	Use the Magnifying glass to filter the Animal
Bemborough	N13007 24-Mar-20	
Bemborough	N13501 17-Mar-20	
Bemborough	N13502 17-Mar-20	Select the animals by ticking the boxes on the
Bemborough	N13503 19-Mar-2(
Bemborough	N13505 23-Mar-20	
Bemborough	N14118 18-Apr-20	
Bemborough	N14119 18-Apr-20	
Bemborough	N14687 17-Mar-2(
Bemborough	N14688 21-Mar-20	

Open the menu to right and select a 'Batch Action	=			
Register Previously Notified:If your breed has birth notification, select this option and select 'Apply'.You may also record the sale of the animal at the same time.This information will be passed to the registry for processing.These records will be locked for further changes until the action has been processed by the registry.	Batch Actions 122 Register Previously Notified 122 Report Deaths 122 Flag For Sale 122 Sold 122 Switch Breed 122 Add Another Breed 122 Remove Current Breed 122 Synchronise Data 122 Manage Account 122			
Norfolk Horn Selected Animals Report Death Date Of Death Death Reason Notes for Breed Society	Logout Report Deaths: Select a date Select the reason for death and record any notes then select 'Apply'. This information will be passed to the registry for processing. These records will be locked for further changes until the action has been processed by the registry.			
Flag For Sale Select the correct category then select 'Apply'. These animals will appear in the Online Registry for sale.	Norfolk Horn Selected Animals Flag For Sale New Sale Status For Sale For Sale For Hire Semen or Embryos for Sale			

Sold	No SIM 🗢 10:47 💌
Select a date	Alpaca Toft Allsorts X
Select the buyer from the list you have saved	Sold X
or select 'Add New Buyer'	Select Person
then select 'Apply'.	
This information will be passed to the registry for processing.	
These records will be locked for further changes until the action has been processed by the registry.	Add New Buyer Apply
Private Notes This option can be used to record information that applies to a group of animals, for example mating records, veterinary treatments, shearing dates, grazing groups etc. The Note will be held against every animal in the group. This information is private, it is not shared with the registry and is only stored on your device and in your phone backup if you have one.	Norfolk Horn Selected Animals Add Private Note Add A Note OV250

More Than One Breed

If you are a member of, and own more than one 'Grassroots breed', you can synch the data for them all onto a single copy of the App.

Select 'Add Another Breed' from the menu, Add Breed X select another breed from the list offered. Cattle + Type in your Breed Society member number/ flock Plas +	Add Breeds		Norfolk Horn	_
Sheep +	Select 'Add Another Breed' from the menu,			×
Type in your Breed Society member number/ flock	Type in your Breed Society member number/ flock	Cattle		+
		Sheep		+
		Pigs		+
	New Grassroots breeds are being added to the App	Camelid		+
	all the time.			
New Grassroots breeds are being added to the App				

Switch Breeds Once you have downloaded more than one breed you can switch between them. Select 'Switch Breed' from the menu and select another breed from the list.	Manx Loaghtan Animal List Change Display Columns Report Births Patch Actions Switch Breed Norfolk Horn Manx Loaghtan Add Another Breed Remove Current Breed
Remove Current Breed Select 'Remove Current Breed' from the menu, selecting this option will delete all your private notes and links to images.	Remove Current Breed Are you sure you would like to remove the current breed from the App? This will also delete all notes and local images for this breed. Yes No
Within the App Help For Help within the App Click on the menu top right Select Help	Manage Account Help Logout

Access to the Data

All data belongs to the relevant breed society and access is restricted to members of each society.

Your App will cease to synch with the Breed Society database if either:

• Your Grassroots App subscription lapses

Or

• Your membership of the Breed Society is no longer current

We very much hope you find the Grassroots App helpful.

Home.grassroots.co.uk